

This bundle includes:

*4 Halloween themed color counting charts with student recording page

These can be used for whole class counting and/or they can be laminated and used as an independent math workshop activity for students.


**Also included are directions for possible ways you can use the counting charts in the classroom.

*4 Halloween themed black and white counting charts with questions.

These can be used as in-class student practice pages or as homework

*Sample Answer Key

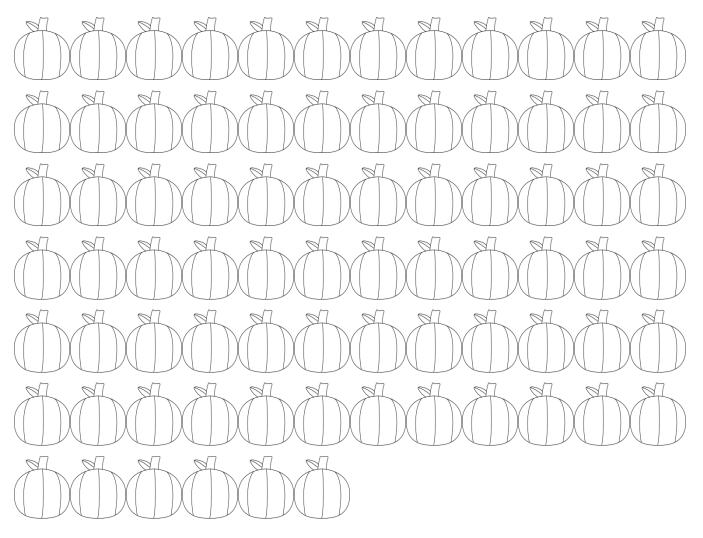
Name:	 Date:	



How many candy corns did you count? Did you count any groups? Yes	No
How many groups did you count?	
How many candy corns were in each group?	
l counted groups of	
Did you have any candy corns leftover? Yes No	

Can you show/represent the total amount in more than one way?

How many candy corns did you have leftover? _____




How many pumpkins did you count? Did you count any groups? Yes	No
How many groups did you count?	
How many pumpkins were in each group?	
l counted groups of	
Did you have any pumpkins leftover? Yes No	
How many pumpkins did you have leftover?	
Can you show/represent the total amount in more than one way?	

Name:	 Date:	



Can you show/represent the total amount in more than one way?

Name:	D-+
Name:	Dale:





How many bats did you count?	Did you count any groups?	Yes	No		
How many groups did you count?					
How many bats were in each group?					
l counted groups of					

Did you have any bats leftover? Yes No


How many bats did you have leftover? _____

Can you show/represent the total amount in more than one way?









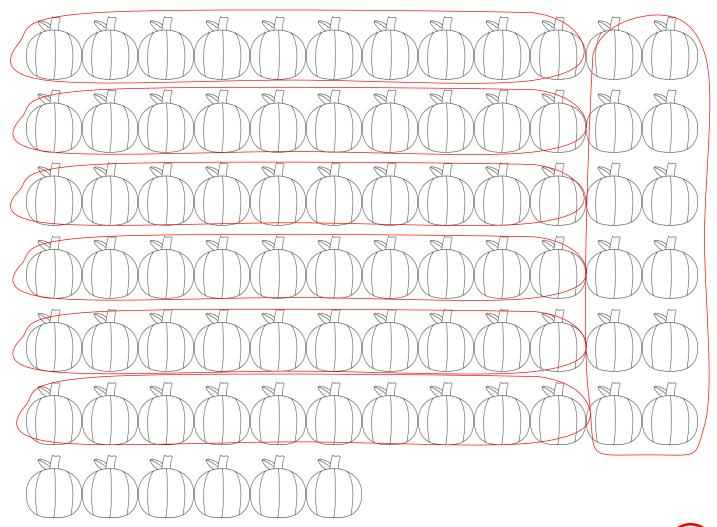


Using The Color Counting Charts

Color counting charts can be used in class to support students in their ability to count.

These charts can be used whole group to practice counting in a variety of ways. It can also support students with noticing different ways items can be grouped (i.e. horizonatally, vertically, by 2's, 5's, 10's, etc). Through these counting opportunities students can begin to identify a variety of strategic ways to determine the amount shown in each picture.

These charts can also be printed and laminated as an opportunity for independent student practice. Students can look for ways to make groupings that make counting easier and more efficient in a way that makes sense to them. Student counting page can be used as a way to record and challenge students' thinking.



How many pumpkins did you count? 78 Did you count any groups? (Yes) No

How many groups did you count? / groups

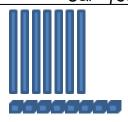
 $1 \text{ counted } \underline{7} \text{ groups of } \underline{10}$

Did you have any pumpkins leftover? (Yes)

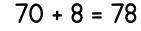


Answers will vary...see some examples below

Can you show/represent the total amount in more than one way?



W W W W W **黑黑黑黑黑 州州州州州**





Credits

Clipart by:

Melonheadz (Sketchitz Halloween)



(pumpkins)

www.mycutegraphics.com

Fonts from:

www.dafont.com

Fonts used: KB Freezer Burn

KB Dunk Tank

KG Primary Penmanship

Thank you for purchasing our Halloween Themed Counting Practice Bundle

This item is a paid digital download from our TPT Store: https://www.teacherspayteachers.com/Store/Teaching-One-Moore.



As such, it is for classroom use only. This item is also bound by copyright laws and redistributing, editing, selling or posting this item (or any part thereof) on the Internet are all strictly prohibited without first gaining permission from the author. Violations are subject to the penalties of the Digital Millennium Copyright Act.

Please contact us if you wish to be granted special permissions! Thank you! tpt@teachingonemoore.org